RIGID HAUL TRUCK Learner Workbook (Formative assessment)



TRAINER'S MARKING GUIDE

RIIMPO338E – Conduct rigid haul truck operations



Contents

Contact Details	2
Application / Context of Assessment	4
Assessment Conditions	4
Summary of Practical tasks to be performed	5
Equipment description	6
Assessor's qualifications and assessment conditions	6
Assessment Guidelines	7
Knowledge Assessment	9
Knowledge Assessment Instructions	9
Score for knowledge assessment	63
Practical Assessment	63
Practical assessment instructions	63
Summary of practical assessment task	64
Description of work order / Job (requirements)	
Practical Assessment – Check List	67
Practical Assessment Summary – Competency Sign Off	75
AppendixE	rror! Bookmark not defined.
Basic Pre-Inspection Check list E	
Loading equipment that might be used to load a haul truck E	rror! Bookmark not defined.

Knowledge Assessment

The assessor must be satisfied the candidate has successfully demonstrated each element and performance criteria contained in the Unit of Competency.

Knowledge Assessment Instructions

1. This assessment should be completed in writing (pen not pencil). However, where necessary it may be undertaken verbally. If verbal assessment is undertaken the candidates' responses must be clearly recorded by the assessor. The assessor must clearly note on the assessment that it was undertaken verbally.

2. Candidates should be allowed 10 minutes reading time before commencing the assessment and a further 180 minutes to complete the assessment.

3. The assessment should be completed in a quiet area free from distraction.

4. The assessment is to be completed without the assistance of learning resources. Students may ask the assessor for assistance to clarify questions they do not understand.

5. A pass mark of 90% (77/85) must be achieved for a satisfactory result. The assessor must provide feedback to the candidate to clarify any answers deemed to be incorrect.

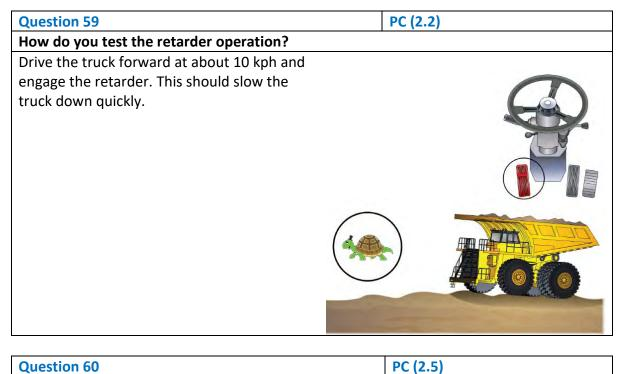
6. Reasonable adjustment to the assessment is to be made by the assessor where deemed necessary.











Question 60

If all of the brakes on the haul truck fail, how can you stop the truck?

Change to a lower gear to slow down. Drive the haul truck into a ditch, soft area, gutter or up a ramp or embankment if you can. You only do this in an emergency when you have no other choices.

Question 61	PC (2.3, 2.5)
Why should you firmly press the brake pedal instead of fannin	g or pumping the pedal?
Fanning or pumping the brake pedal might use up the brake booster pressure too quickly. Avoid fanning the brake pedal.	

Question 62

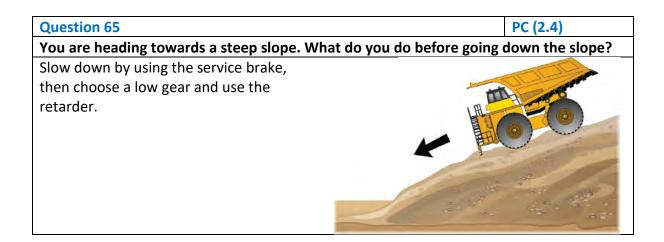
What does the retarder do?

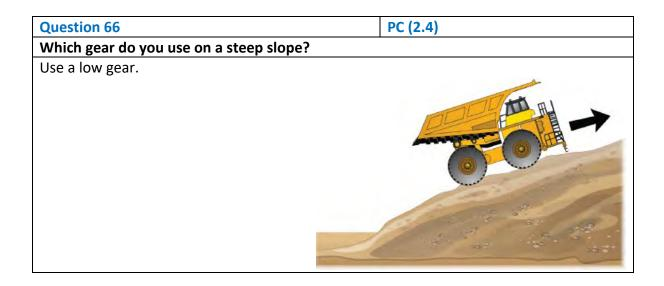
The retarder helps you control the speed of the haul truck on slopes. You can use the retarder instead of the service brakes on slopes.

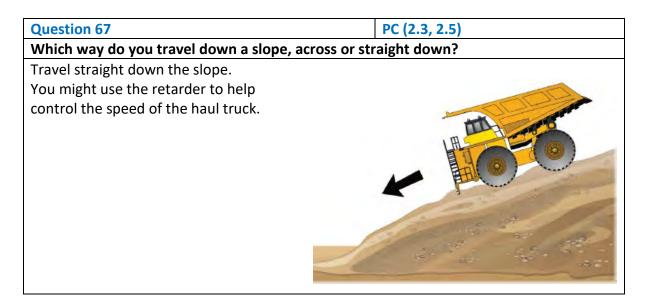


Question 63 PC (2.4) What does the haul truck have that warns people you are going to drive forwards or in reverse? The haul truck has a warning alarm that beeps. BEEP! BEEP!

Question 64	PC (2.3)				
Your truck is empty. Why do you have to give way to loaded trucks and scrapers?					
Because you can stop and turn your empty truck more easily. This is because loaded trucks are heavier than unloaded trucks, so it takes longer for them to stop.					







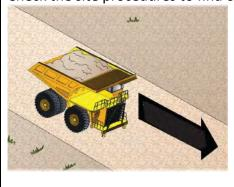
PC (2.3, 2.5)

Question 68

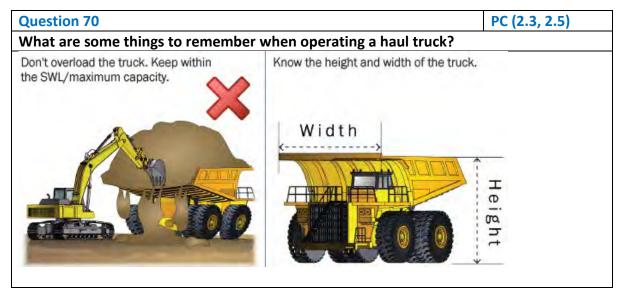
When would you choose a rigid haul truck?

You choose a rigid haul truck when you'll have a heavier or larger load. You use a rigid haul truck for hauling loads up to 267 cubic metres in size. Rigid haul trucks are faster than articulated haul trucks. They are best on flat roads for

long hauls. Check the site procedures to find out the maximum speed limit on your site.







Score for knowledge assessment

Knowledge Assessment				
Correct answers:	/ 112			
Percentage:				
Result (circle):	Satisfactory	Not satisfactory		

Assessor feedback:

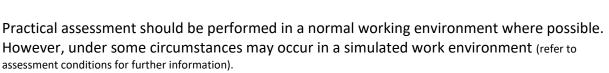
If you have any questions about your results, speak to your trainer/supervisor.

Practical Assessment

The assessor must be satisfied the candidate has successfully demonstrated each element and performance criteria contained in the Unit of Competency.

It is the assessor's responsibility to decide if the candidate has competently demonstrated a skill. The assessor may question a candidate further if their demonstration needs clarification.

Practical assessment instructions







Practical Assessment – Check List

The skills and knowledge required to operate a rigid haul truck to load, distribute and place materials, work must be performed on at least two occasions.

Note See appendix for guidelines on what to look out for when candidate is performing practical tasks. Use the Appendix topic steps as basic benchmark guides.

Practical Assessment 1 – Pre-Start



Observation performed when performing Practical	Yes	No	N/A	Job 1	Job 2
Task 1 from work order provided (Job 1, Job 2)					
Candidate:					
Located and apply relevant documentation, policies and procedures.					
 Locates operator's manual for rigid haul truck and finds requirements 					
for pre-start and start-up checks.					
Locates site policies and procedures for personal protective					
equipment requirements when operating rigid haul truck.				_	_
Candidate displays preparedness for emergency situations by					
outlining the steps to be taken in the case of a fire or accident.					
Interrupt work order or requirements before performing work task.					
Selected and wear personal protective equipment.					
PPE selected must be as per site policies and relevant to the task. As a					
minimum MUST include appropriate footwear, Hi-visibility workwear					
and hard hat.					
PPE must be checked for serviceability and correctly fitted.					
Conducted pre-start inspection of rigid haul truck.					
Pre-start check is carried out as per operators manual and workplace					
policies and procedures. Where possible a completed pre-start					
checklist should be provided as supporting evidence.					
During inspection the candidate must identify and/or verbalise any common faults they are looking for.					
common faults they are looking for. Faults and/or damage found during inspection must be managed as					
per workplace policies and procedures. This should include, tagging					
out faulty equipment, isolating faulty equipment, reporting to the					
appropriate person and recording in a logbook. If no faults or damage					
are found the candidate must verbalise the procedure for the					
worksite to the assessor.					
Carried out vehicle refuelling requirements and procedures where					
applicable.					
Candidate must refuel the rigid haul truck when necessary. The					
candidate must refer to workplace policies and procedures for					
refuelling.					
The correct PPE for refuelling must be selected and worn during the refuelling process.					
The applicants' performance in Practical Assessment 1 – P	re.Star	t activi	ity was a	deemed te	n be.
Satisfactory In a set of the set of					
Applicant signature:		u sau	Date:	J	
Trainer/assessor			Date:		

signature: